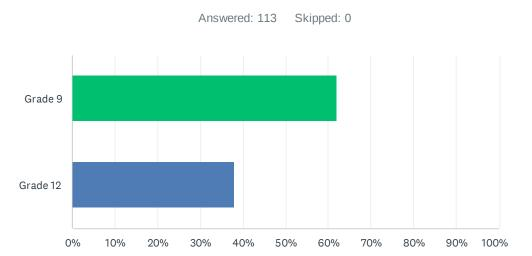
2022-23 EIPS Annual Feedback Survey: Students



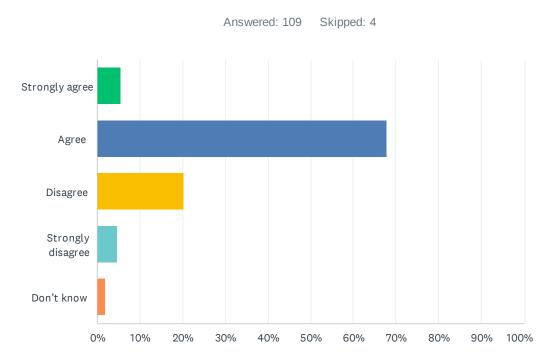
2022-23 EIPS Annual Feedback Survey: Students

ANSWER CHOICES	RESPONSES	
Ardrossan Junior Senior High	0.00%	0
Bev Facey Community High	0.00%	0
Clover Bar Junior High	0.00%	0
F.R. Haythorne Junior High	0.00%	0
Fort Saskatchewan Christian	0.00%	0
Fort Saskatchewan High	0.00%	0
Fultonvale Elementary Junior High	0.00%	0
Lakeland Ridge	0.00%	0
Lamont High	0.00%	0
Next Step/Outreach	0.00%	0
Rudolph Hennig Junior High	0.00%	0
Salisbury Composite High	0.00%	0
Sherwood Heights Junior High	0.00%	0
SouthPointe School	0.00%	0
Strathcona Christian Academy Secondary	0.00%	0
Vegreville Composite High	100.00%	113
TOTAL		113



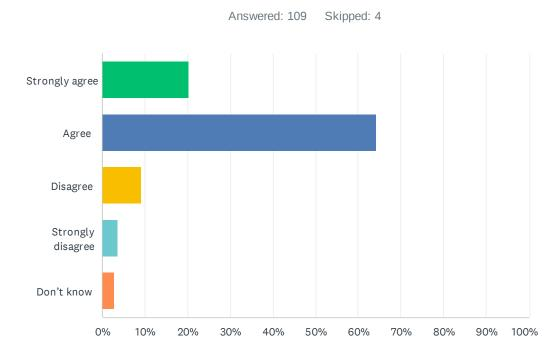
Q2 What grade are you currently in?

ANSWER CHOICES	RESPONSES	
Grade 9	61.95%	70
Grade 12	38.05%	43
TOTAL		113



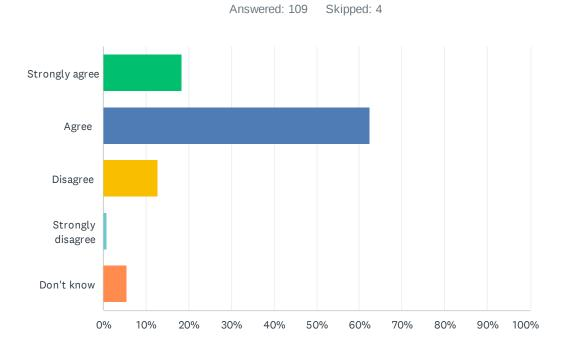
Q3 At school, my individual learning needs are met.

ANSWER CHOICES	RESPONSES	
Strongly agree	5.50%	6
Agree	67.89%	74
Disagree	20.18%	22
Strongly disagree	4.59%	5
Don't know	1.83%	2
TOTAL		109



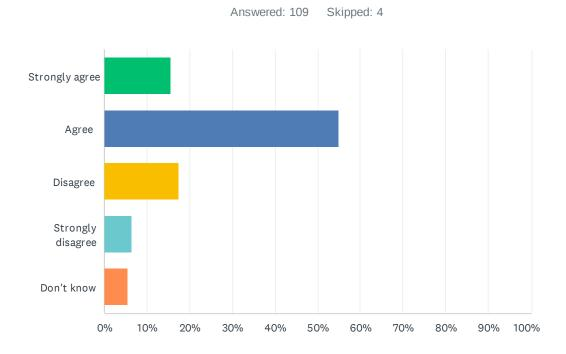
ANSWER CHOICES	RESPONSES	
Strongly agree	20.18%	22
Agree	64.22%	70
Disagree	9.17%	10
Strongly disagree	3.67%	4
Don't know	2.75%	3
TOTAL		109

Q4 At school, I'm encouraged to do my best.



ANSWER CHOICES	RESPONSES	
Strongly agree	18.35%	20
Agree	62.39%	68
Disagree	12.84%	14
Strongly disagree	0.92%	1
Don't know	5.50%	6
TOTAL		109

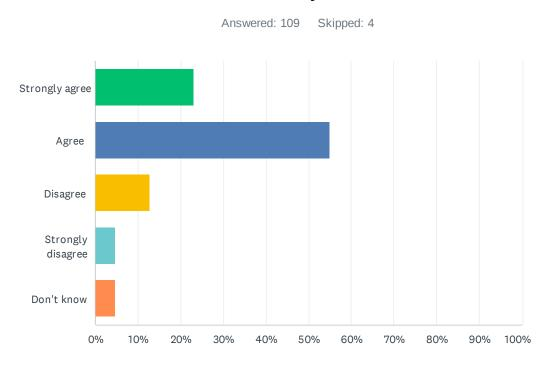
Q5 I'm demonstrating growth in literacy.



ANSWER CHOICES	RESPONSES	
Strongly agree	15.60%	17
Agree	55.05%	60
Disagree	17.43%	19
Strongly disagree	6.42%	7
Don't know	5.50%	6
TOTAL		109

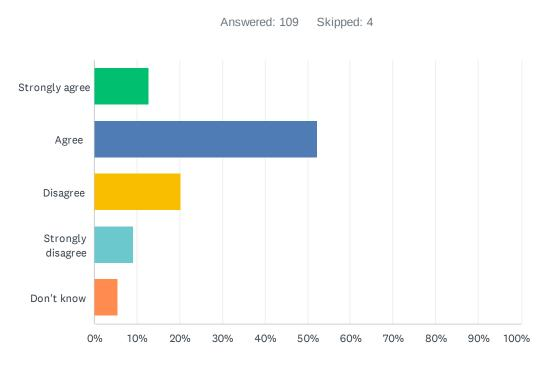
Q6 I'm demonstrating growth in numeracy.

Q7 I have an understanding of First Nations, Métis and Inuit culture and history.



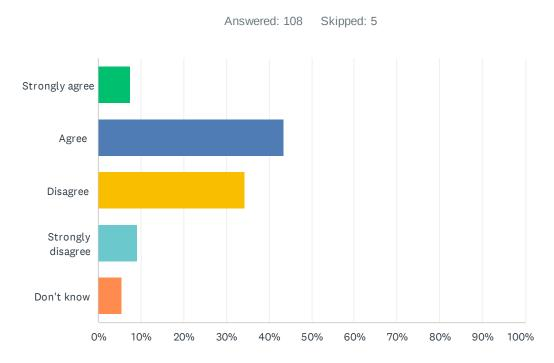
ANSWER CHOICES	RESPONSES	
Strongly agree	22.94%	25
Agree	55.05%	60
Disagree	12.84%	14
Strongly disagree	4.59%	5
Don't know	4.59%	5
TOTAL		109

Q8 I'm learning the knowledge, skills and attitudes necessary to be successful in life.



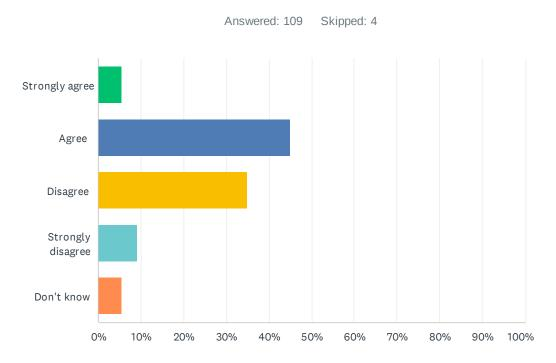
ANSWER CHOICES	RESPONSES	
Strongly agree	12.84%	14
Agree	52.29%	57
Disagree	20.18%	22
Strongly disagree	9.17%	10
Don't know	5.50%	6
TOTAL		109

Q9 I feel supported by my school as I prepare for life beyond high school.



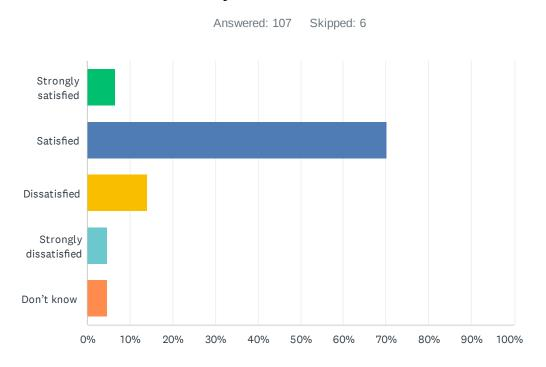
ANSWER CHOICES	RESPONSES
Strongly agree	7.41% 8
Agree	43.52% 47
Disagree	34.26% 37
Strongly disagree	9.26% 10
Don't know	5.56% 6
TOTAL	108

Q10 I find my school work interesting and am engaged in my learning.



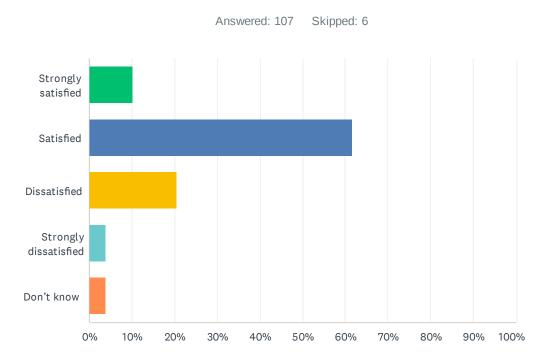
ANSWER CHOICES	RESPONSES
Strongly agree	5.50% 6
Agree	44.95% 49
Disagree	34.86% 38
Strongly disagree	9.17% 10
Don't know	5.50% 6
TOTAL	109

Q11 How satisfied are you with the quality of education you're receiving at your school?



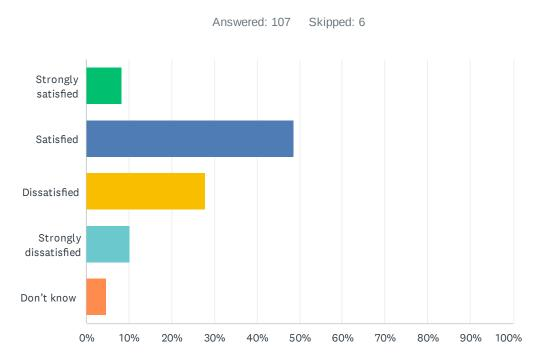
ANSWER CHOICES	RESPONSES
Strongly satisfied	6.54% 7
Satisfied	70.09% 75
Dissatisfied	14.02% 15
Strongly dissatisfied	4.67% 5
Don't know	4.67% 5
TOTAL	107

Q12 How satisfied are you with the quality of teaching you're receiving?



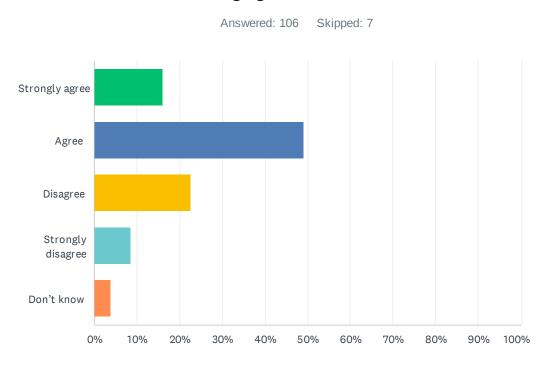
ANSWER CHOICES	RESPONSES
Strongly satisfied	10.28% 11
Satisfied	61.68% 66
Dissatisfied	20.56% 22
Strongly dissatisfied	3.74% 4
Don't know	3.74% 4
TOTAL	107

Q13 How satisfied are you with the leadership at your school?

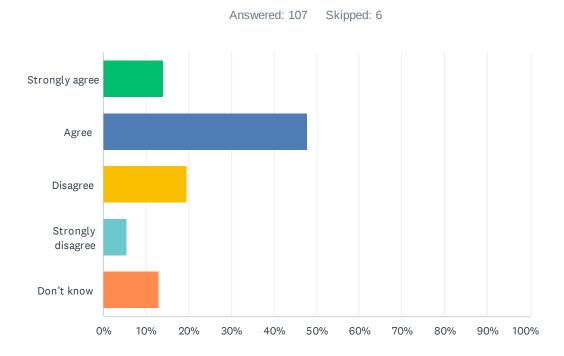


ANSWER CHOICES	RESPONSES
Strongly satisfied	8.41% 9
Satisfied	48.60% 52
Dissatisfied	28.04% 30
Strongly dissatisfied	10.28% 11
Don't know	4.67% 5
TOTAL	107

Q14 My school encourages students to be responsible, respectful and engaged citizens.



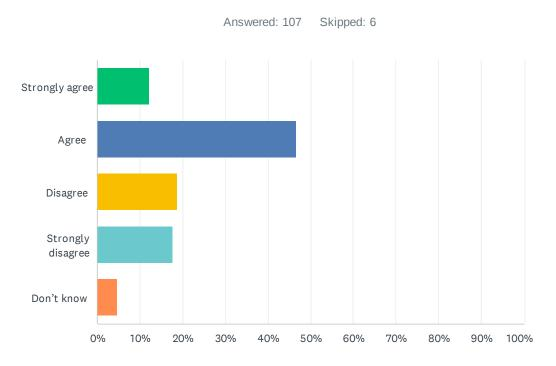
ANSWER CHOICES	RESPONSES	
Strongly agree	16.04%	17
Agree	49.06%	52
Disagree	22.64%	24
Strongly disagree	8.49%	9
Don't know	3.77%	4
TOTAL	ſ	106



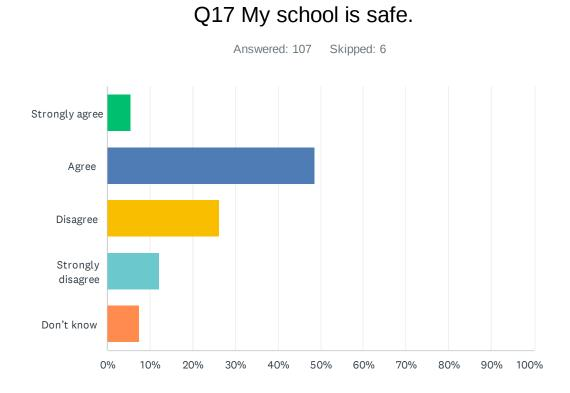
ANSWER CHOICES	RESPONSES	
Strongly agree	14.02%	L5
Agree	47.66% 5	51
Disagree	19.63% 2	21
Strongly disagree	5.61%	6
Don't know	13.08% 1	L4
TOTAL	10)7

Q15 The staff at my school care about me.

Q16 My school expects students to behave responsibly, and if not, they're dealt with fairly.

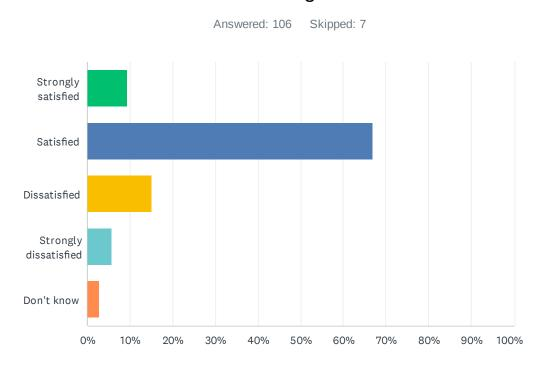


ANSWER CHOICES	RESPONSES	
Strongly agree	12.15%	13
Agree	46.73%	50
Disagree	18.69%	20
Strongly disagree	17.76%	19
Don't know	4.67%	5
TOTAL		107



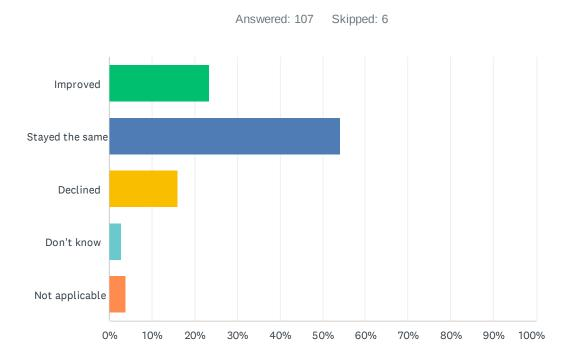
ANSWER CHOICES	RESPONSES
Strongly agree	5.61% 6
Agree	48.60% 52
Disagree	26.17% 28
Strongly disagree	12.15% 13
Don't know	7.48% 8
TOTAL	107

Q18 How satisfied are you with the resources available to support your learning?

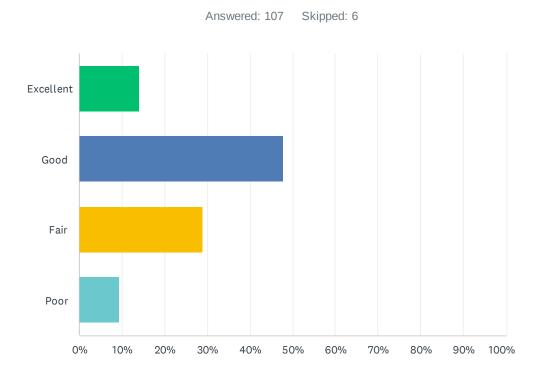


ANSWER CHOICES	RESPONSES	
Strongly satisfied	9.43%	10
Satisfied	66.98%	71
Dissatisfied	15.09%	16
Strongly dissatisfied	5.66%	6
Don't know	2.83%	3
TOTAL		106

Q19 In your opinion, has the quality of education you've experienced improved, stayed the same or declined in the past three years?



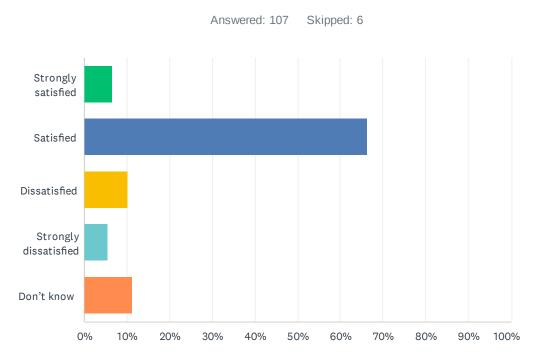
ANSWER CHOICES	RESPONSES
Improved	23.36% 25
Stayed the same	54.21% 58
Declined	15.89% 17
Don't know	2.80% 3
Not applicable	3.74% 4
TOTAL	107



Q20 How do you rate the physical condition of your school?

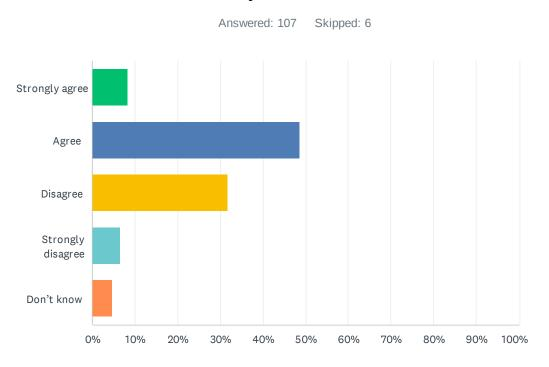
ANSWER CHOICES	RESPONSES	
Excellent	14.02%	15
Good	47.66%	51
Fair	28.97%	31
Poor	9.35%	10
TOTAL		107

Q21 How satisfied are you with the opportunities provided for your parents and caregivers to be involved in your education?Refer to the EIPS Parent Engagement overview for examples of involvement and engagement opportunities that help support student success.



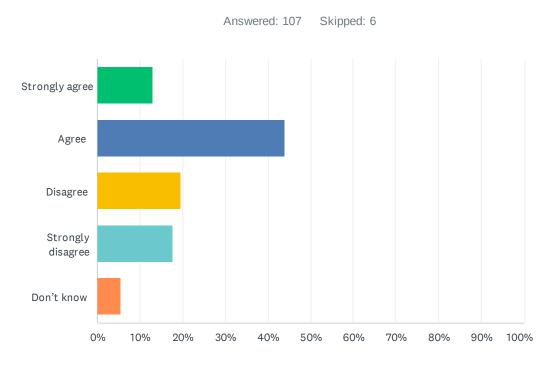
ANSWER CHOICES	RESPONSES	
Strongly satisfied	6.54%	7
Satisfied	66.36%	71
Dissatisfied	10.28%	11
Strongly dissatisfied	5.61%	6
Don't know	11.21%	12
TOTAL		107

Q22 Teachers keep me informed about my progress and achievement in my courses.



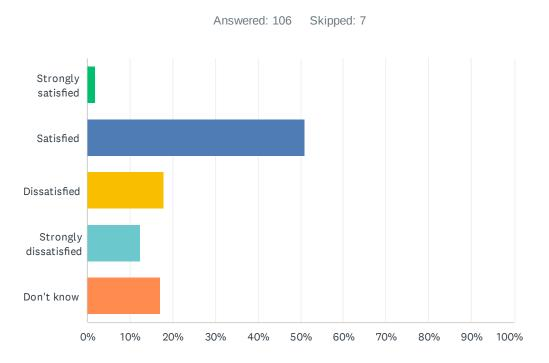
ANSWER CHOICES	RESPONSES	
Strongly agree	8.41%	9
Agree	48.60%	52
Disagree	31.78%	34
Strongly disagree	6.54%	7
Don't know	4.67%	5
TOTAL		107

Q23 I can openly and honestly communicate with teachers, staff and students at my school.



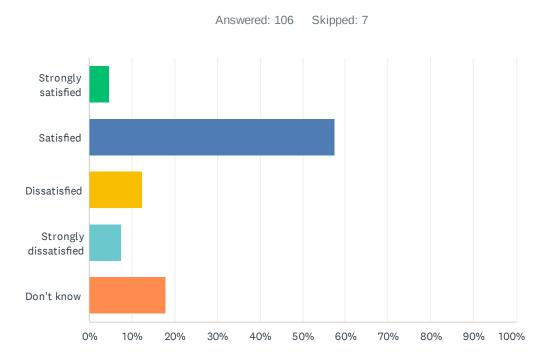
ANSWER CHOICES	RESPONSES	
Strongly agree	13.08%	14
Agree	43.93%	47
Disagree	19.63%	21
Strongly disagree	17.76%	19
Don't know	5.61%	6
TOTAL		107

Q24 How satisfied are you with the Division's commitment to engaging stakeholders—including students—about matters that affect decision-making and public education?



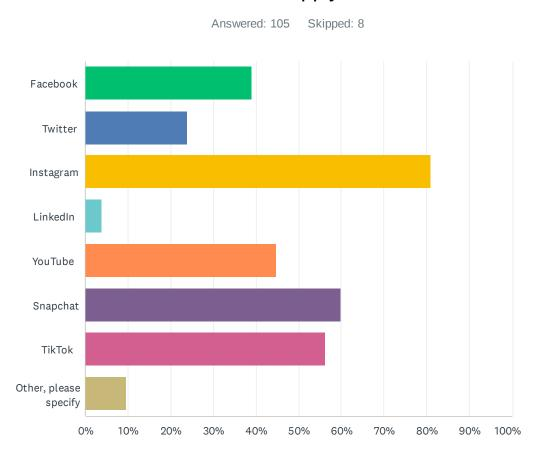
ANSWER CHOICES	RESPONSES
Strongly satisfied	1.89% 2
Satisfied	50.94% 54
Dissatisfied	17.92% 19
Strongly dissatisfied	12.26% 13
Don't know	16.98% 18
TOTAL	106

Q25 How satisfied are you with the Division's commitment to advocating for public education?



ANSWER CHOICES	RESPONSES	
Strongly satisfied	4.72%	5
Satisfied	57.55%	61
Dissatisfied	12.26%	13
Strongly dissatisfied	7.55%	8
Don't know	17.92%	19
TOTAL		106

Q26 The Division and schools often share news and information on social media. Which of the following social media platforms do you use? Check all that apply.



ANSWER CHOICES	RESPONSES	
Facebook	39.05%	41
Twitter	23.81%	25
Instagram	80.95%	85
LinkedIn	3.81%	4
YouTube	44.76%	47
Snapchat	60.00%	63
TikTok	56.19%	59
Other, please specify	9.52%	10
Total Respondents: 105		